
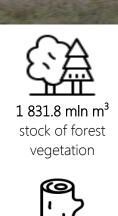
## NATURAL ASSETS

Indicators characterise availability of stocks of renewable and non-renewable resources necessary for economic activity and appear the most important factor quality of life of present and future generations



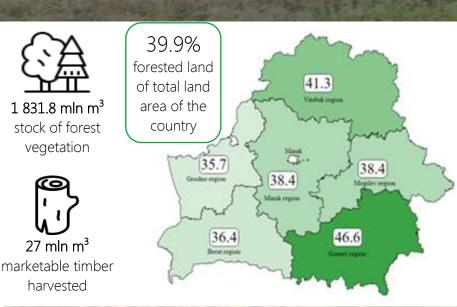






27 mln m<sup>3</sup>

harvested



Freshwater resources

55 000 mln m<sup>3</sup>

2.5%

water resources exploitation index 145

m³ per capita water abstraction from natural sources

## Wildlife resources



of mammals



332 species of birds



7 species of reptiles



68 species of fish



4 032 species of vascular plants

icons8.com



<sup>\*</sup> Freshwater resources and water resources exploitation index data is given for 2018.