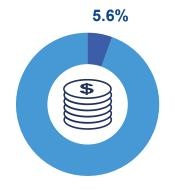
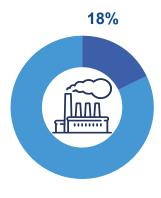
FREE ECONOMIC ZONES OF THE REPUBLIC OF BELARUS IN 2022

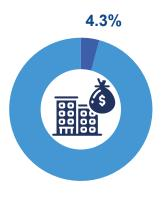
Contribution of FEZ residents to the main macroeconomic indicators



Gross domestic product



Volume of industrial production

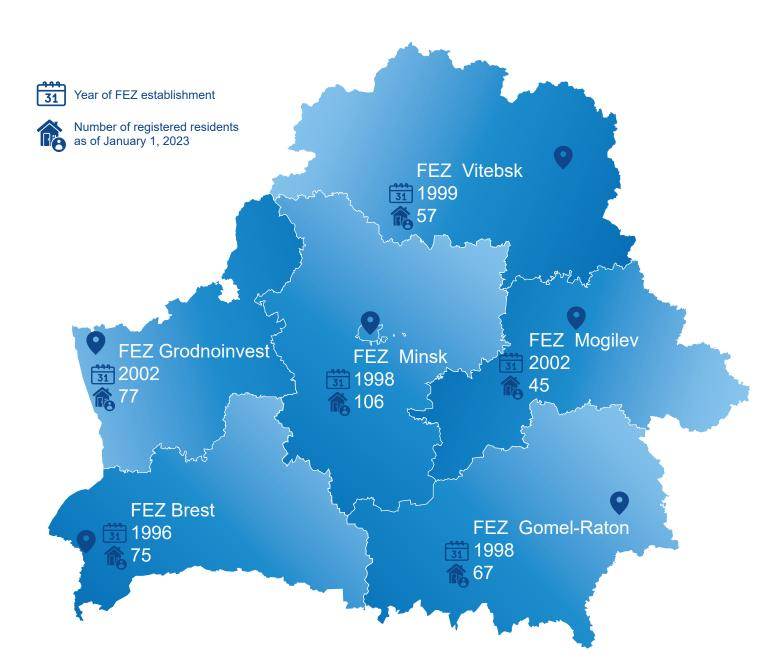


Fixed capital investment



Exports of goods

The Republic of Belarus has 6 FEZs with 427 residents registered.



Activities carried out by FEZ residents

(% of the total number of active residents)



Manufacturing 86.4



Transportation 2.9



Trade 2.4



Real estate activities

2.4



Agriculture, forestry and fishing





Construction

1.0



Professional, scientific and technical activities 0.7



Water supply; waste management and remediation activities 0.7

Dynamics of development of FEZ residents

2021 2022

Average payroll number of employees, thousand people



136.0

133.5

27.5

30.5

Nominal gross average monthly wages, rubles



1 479.7 1 690.8

Revenues from sales of products, goods, works, services, billion rubles



29,1

32,5

Profit from sales of products, goods, works, services, billion rubles

Volume of industrial production, billion rubles



3.5 4.1

Contributions to the budget and extra-budgetary funds, billion rubles



1.7

2.1

When using the information the reference to the National Statistical Committee of the Republic of Belarus is mandatory